
BRUSH WEAVE (BW)




Direction of pattern on gaufrage roll. Not to scale.

Available In: Center Cut

Noticeable Matchline: No matchline on gaufrage patterns

Directional: No

Gaufrage Roll Width: 66"

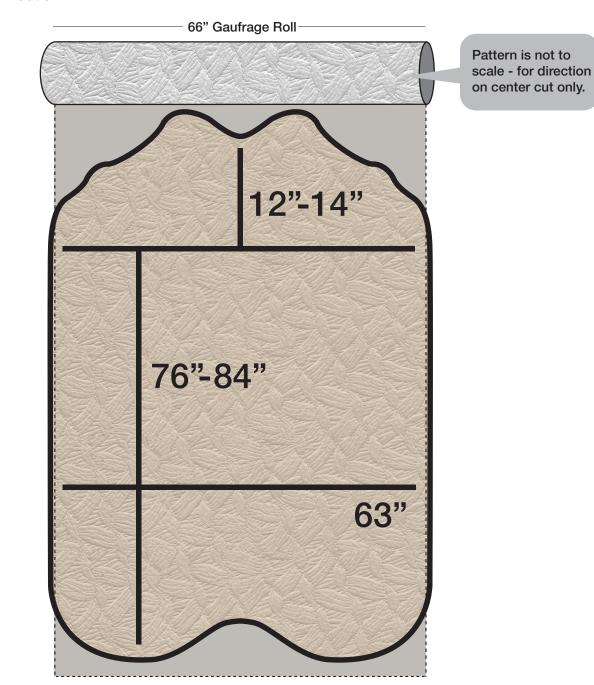


Cowhide Center Cut

40-45 SF Average

BRUSH WEAVE (BW)

Gaufrage Pattern Direction

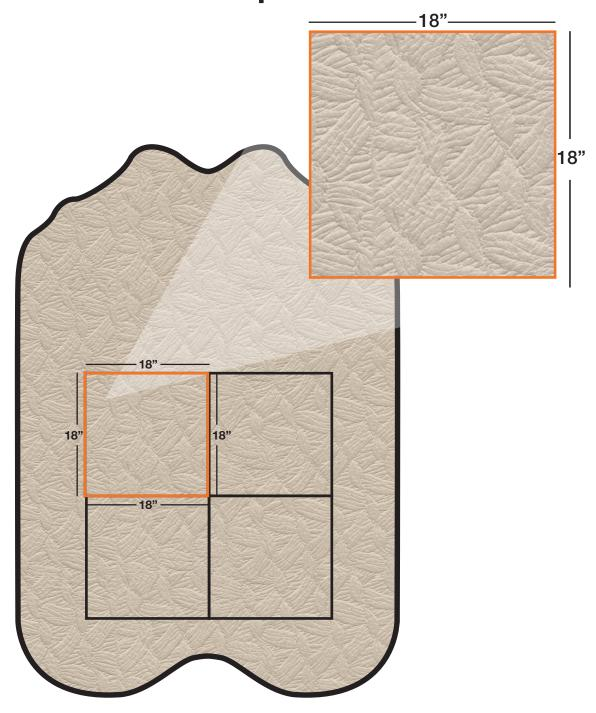




Cowhide Center Cut 40-45 SF Average

BRUSH WEAVE (BW)

Pattern Repeat



The above layout is to show scale and pattern repeat. A pattern repeat refers to the amount of space from where a pattern begins and then begins again. This repeat can occur both on the vertical and horizontal plane.

