


## STINGRAY (SR)

Available In: Hides


Noticeable Matchline: No

**Directional:** Yes

Plate Dimensions: 48"W x 26"H



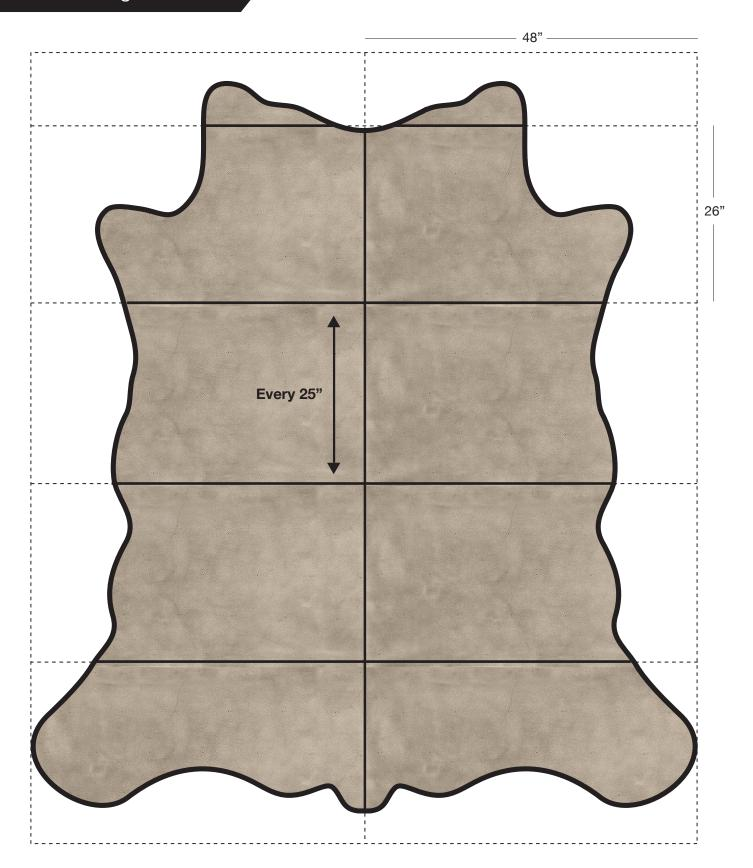
Direction of pattern on plate. Not to scale.



## **Full Cowhide**

55-60 SF Average

## **STINGRAY** (SR)



The above layout is to show approximate areas where the embossing matchline may be present. Please note, however, that because each hide is unique and hides vary in shape and size, there will be slight differences in exactly where the embossing pattern falls on each hide. This diagram is intended to provide a general representation of where the pattern will be printed onto the hide.



## **Pattern Repeat**

