


# PALM DAMASK (PD)



Direction of pattern on gaufrage roll. Not to scale.

Available In: Center Cut

Noticeable Matchline: No matchline on gaufrage patterns

**Directional:** Yes

Gaufrage Roll Width: 68"

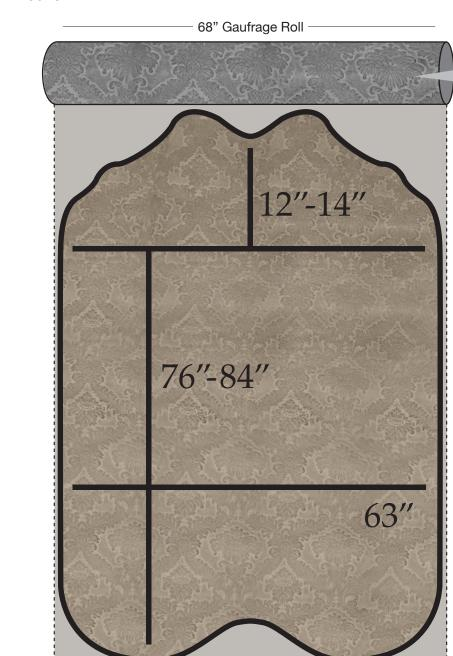


### **Cowhide Center Cut**

40-45 SF Average

### PALM DAMASK (PD)

#### **Gaufrage Pattern Direction**



Pattern is not to scale - for direction on center cut only.

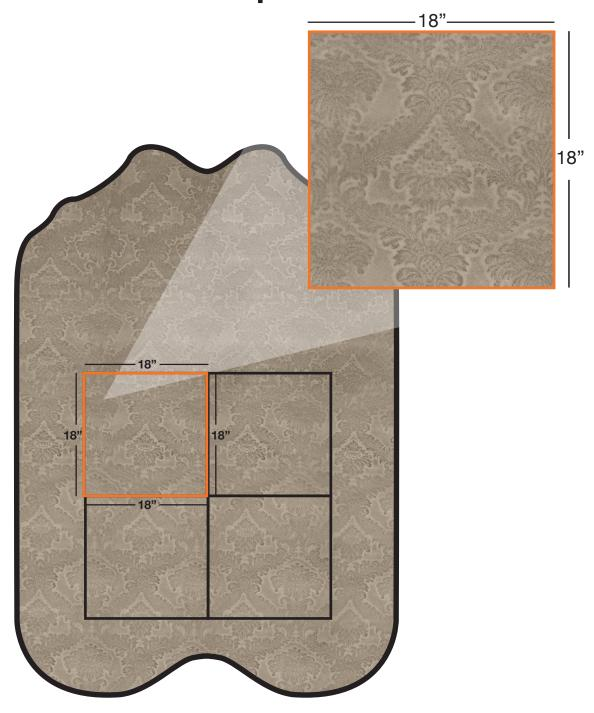


## **Cowhide Center Cut**

40-45 SF Average

### PALM DAMASK (PD)

### **Pattern Repeat**



The above layout is to show scale and pattern repeat. A pattern repeat refers to the amount of space from where a pattern begins and then begins again. This repeat can occur both on the vertical and horizontal plane.

